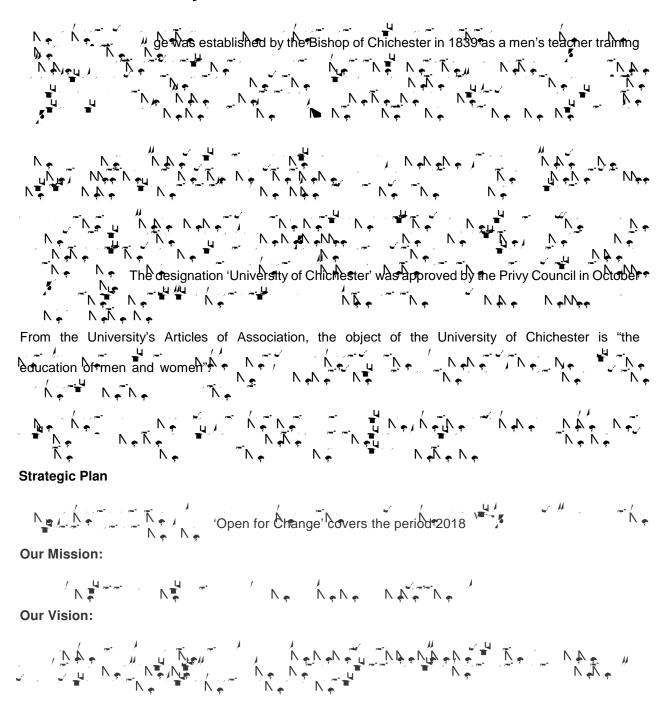
The University of Chichester Annual Report and Financial Statements for the year ended 31 July 2019

Contents

	Pages
About the University of Chichester	1
Directors, Governors and Advisers	4
Strategic report	7
Corporate governance and internal controls statement	18
Statement of the responsibilities of the Board of Governors	26
Independent Auditor's report	28
Consolidated and University statement of comprehensive income and expenditure	31
Consolidated and University statement of changes in reserves	32
Consolidated and University balance sheet	33
Consolidated statement of cash flows	34
Notes to the accounts	35

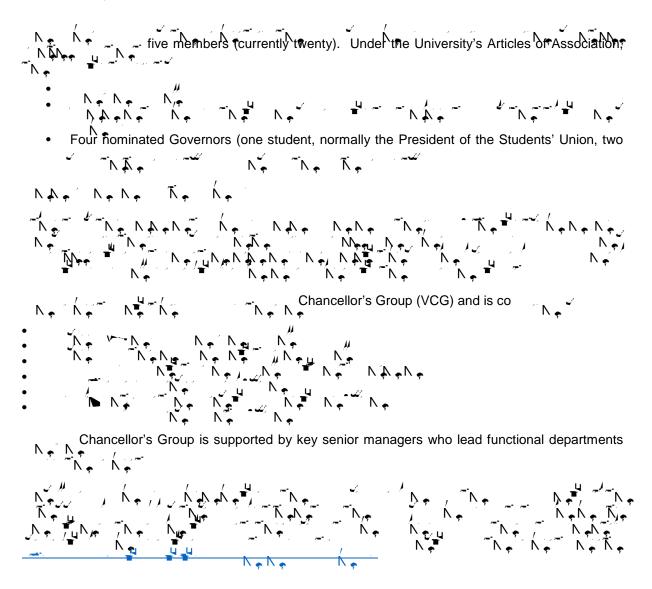
The University of Chichester About the University of Chichester




The University of Chichester About the University of Chichester



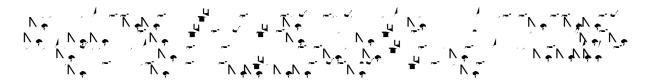
The University of Chichester Directors, Governors and Advisers



The University of Chichester Directors, Governors and Advisers



Operating and Financial Review



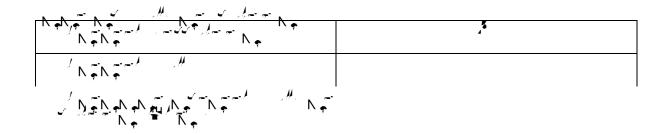
The University of Chichester

Strategic report for the year ended 31 July 2019



Value for Money and University Impact







Effective use of the Estate



Environmental Sustainability



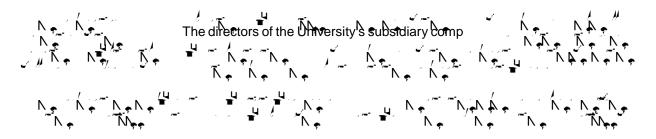
Regional Regeneration

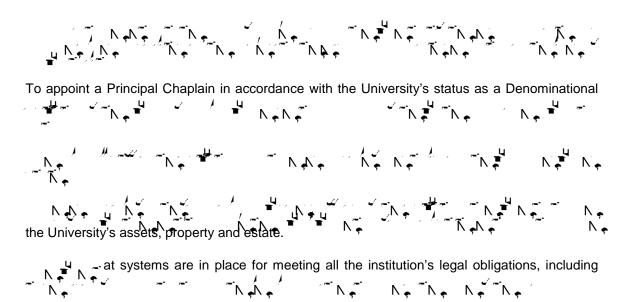


a)


The University of Chichester

Constitution



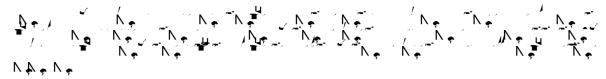


Composition of the Board of Governors



•

Going concern and Sustainability Reporting




Awareness of Relevant Audit Information

of any information needed by the University's auditors for the purposes of their audit and to establish

The University of Chichester Statement of responsibilities of the Board of Governors

The University of Chichester

Statement of responsibilities of the Board of Governors



The University of Chichester Independent Auditor's report


Opinion

We have audited the financial statements of the University of Chichester ("the University") and its (the 'Group') for the year ended 31 July 2019

The University of Chichester Independent Auditor's report

The University of Chichester Independent Auditor's report

Auditor's responsibilities for the audit of the financial statements



The University of Chichester

Consolidated and University statement of comprehensive income and expenditure for the year ended 31 July 2019

	2019				
	⊼ • Co	nsolidated £'000	University £'000	, K.	/ K 🛫 🖰
Income					
With Not the second		39,901	39,901		
		3,702	3,702	, 5	
41		1,307 10,576	63 10,724	4	
~, N + N +	,5	10,576	10,724		
N. N. N.	1	30	895	,5	
Total income	<u> </u>	55,522	55,291	.5	, \$
Expenditure					
and a second		34,498	34,498	, 5 ,5	, s , s
· ····································		17,219	16,997		
\ \ \ \ \ \ \ \ \ \ \ \ \ \ \ \ \ \ \		5,266	5,246	_	
		2,345	2,345	,5	1
Total expenditure	_	59,328	59,086	.5	,\$, ,\$
Deficit before other gains losses		(3,806)	(3,795)	(2,580)	(2,562
		421	421	,5	.1
Deficit for the year		(3,385)	(3,374)		-
#	, \$	(1,608)	(1,608)		
Total comprehensive income for the year	_	(4,994)	(4,982)		-
		(37)	(37)		
		(4,870)	(4,858)		
		(87)	(87)		-
		(4,994)	(4,982)		

The University of Chichester Consolidated and University statement of changes in reserves for

The University of Chichester Consolidated and University Balance Sheet

Company number 04740553	Consolidated £'000	University £'000	/ K+	/ / -
Non-current assets	137,332 - 137,332	137,310 - 137,310		


The University of Chichester

Consolidated statement of cash flows for the year ended 31 July 2019

∑, 2019 £'000

Cash flow from operating activities

4 Accounting for retirement benefits



5 Employment benefits

6 Finance leases

7 Operating leases

8 Foreign currency



9 Fixed assets

9 Fixed assets (continued)

Land and buildings



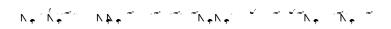
Equipment



14 Financial liabilities

15 Enhanced pensions

16 Taxation




The University's subsidiaries are liable to Corporation Tax in the same way as any other commercial organisation.

17 Reserves

	Consolidated £'000	University £'000	. , , ,	, <u>k</u> . , ~
1 Tuition fees and education contracts				
	37,668 1,182	37,668 1,182		


Notes to the accounts for the year ended 31 July 2019

7 Staff costs continued				
Key management personnel				
		N.	- N - N - N	N + 11 N +
			2019 £'000	
Compensation consists of salary and benefits includin	g employer's pension contributic	ons and employer	1,135 s national insuran	.55
Governors				
	*	, , , , , , , , , , , , , , , , , , ,	- N N N N N N	N.N. T.N.
UNAT NANANA U	,	/- K+	4.4.1	- K
	20		4	
	Consolidated £'000	£'000		, <u>k</u> . , ~
Interest and other finance costs				
- T	1,039	1,039		
NA-N-NA- N-N-N-N-N-N-N-N-N-N-N-N-N-N-N-N	1,195 111	1,195 111		
No No No No No				
	2,345	2,345	,8	,5
Analysis of total expenditure by activity				
N	30,802	31,002	,5	
N = N = N = N = N = N = N = N = N = N =	13,290	13,273	,5	,
N. N.	6,689	8,979	, •	,5 ,5
N+N+ N+N+N+ T+	6,532 884	4,359 230		4.
~ \ \ \ \ \ \ \ \ \ \ \ \ \ \ \ \ \ \ \	1,130	1,242		
\\\\\\\\\\\\\\\\\\\\\\\\\\\\\\\\\\\\\\	59,327	59,085	.5	, 5 , ,5
O Other operating expenditure				
			, \$,5
	834	834	4	,•
T No.	2,642 1,753	2,581 1,752		
No.	584	584		
	1,847	1,847	\s_ \s_	55
N	478	478	,5	, s _
	1,022	997	,5	,5
The contract of the contract o	300	300		
\(\hat{\phi} \) \(\hat{\phi}	801 1,688	746 1,688		
~ ~ ~ ~ ~ ~ ~ ~ ~ ~ ~ ~ ~ ~ ~ ~ ~ ~ ~	5,270	5,190	, \$	۲,
	17,219	16,997		



Notes to the accounts for the year ended 31 July 2019

	201 Consolidated £	9 University £	, , , , , , , , , , , , , , , , , , ,	/ / -
12 Non-Current Investments	-	~		
No No	<u> </u>	2		
	N. J.	N. T.	N, T, T,	No ji
NAT NA	J# .		2019 °£'000	•
No. No.			(10) 852	
	2019	e	•	
13 Trade and other receivables	Consolidated £'000	University £'000	, <u>, , , , , , , , , , , , , , , , , , </u>	\ , ~
ي يا				
- /, - N,	1,222 2,242	1,099 2,195	, 5	
N. N.	2,242 214	2,193		
	-	1,274		
	93 3	93 3	,5	,•
	3,774	4,878		-
			5	
	221	- 221		
	3,995	5,099		\2
14 Creditors : amounts falling due within one year				
<u>.</u>	1,836	1,836		
N	317	317	, \$.3
N _e I N _e	1,112 573	1,110 573		
	3,178	2,825	,5	,5
	987	987	_	
NAA NA NA NA	1,386	1,237	,5	
	188	188		
	9,577	9,074	-	
15 Creditors : amounts falling due after more than one year				
, , , , , , , , , , , , , , , , , , ,	26,704	26,704		
	29,429	29,429		
	21,557	21,557	,5	
N. T.	563	563	. 1	
	78,253	78,253		,5



17

Notes to the accounts for the year ended 31 July 2019

		At 1 August 2018	Cash Flows	At 31 July 2019
		£,000	£'000	£,000
Consolidated				5,408
· Note that				,
University		4,944	464	5,408
N. N.				3,831
I(• I(•		4,321	(490)	3,831
		4,021	(430)	0,001
1 Financial instruments	00:	10		
	20 [.] Consolidated £'000	University £'000	, V	/ K -
Financial assets	7,781	7,315		-
Financial liabilities				
N. N. T. T.	28,574	28,574		. 4
	~ N,N,~ N,N		N	¥
and the state of t				
2 Capital and other commitments	الله به به ·			
	\ /≡ •			
1V -p-p	20	19		
		19 University £'000		\ \ _ -
	20 Consolidated £'000	University £'000	* ₹+	\ \ \ \ \ \ \ \ \ \ \ \ \ \ \ \ \ \ \
	20 Consolidated £'000	University £'000		*~
	20 Consolidated £'000	University £'000	Λ.	\(\lambda_{\phi}^{\sigma}\)
	20 Consolidated £'000 147 270	University £'000 147 270	₹	\ *
	20° Consolidated £'000 147 270 417	University £'000 147 270 417		\ *
Lease obligations	20° Consolidated £'000 147 270 417	University £'000 147 270 417	<u>.</u>	/ · · · ·
Lease obligations	20° Consolidated £'000 147 270 417 Land and	University £'000 147 270 417		\ , ~~
Lease obligations	20° Consolidated £'000 147 270 417	University £'000 147 270 417	<u>.</u>	\(\lambda_{\sigma}^{\sigma}\)
3 Lease obligations	Consolidated £'000 147 270 417 Land and Buildings	University £'000 147 270 417 2019 Other leases	ر بر بر Total	K
3 Lease obligations Future minimum lease payments due:	Consolidated £'000 147 270 417 Land and Buildings	University £'000 147 270 417 2019 Other leases	ر بر بر Total	
23 Lease obligations Future minimum lease payments due:	20° Consolidated £'000 147 270 417 Land and Buildings £'000 560 2,240	University £'000 147 270 417 2019 Other leases £'000 942 2,969	Total £'000 1,502 5,209	
3 Lease obligations Future minimum lease payments due:	20° Consolidated £'000 147 270 417 Land and Buildings £'000	University £'000 147 270 417 2019 Other leases £'000	Total £'000	, , , , , , , , , , , , , , , , , , ,

24 Events after the reporting period


Total lease payments due

10,687

4,076

14,763

25 Pension schemes



25 Pension schemes (continued)

25 Pension schemes (continued)		
	2019 £'000	£'000
	(3,930)	
	(93)	
	3,521 (23) (5,027)	,s ,s
	(1,529)	
Movement in net defined benefit liability during the year	(2,245)	
	(3,930) 1,78576)	

29 Catering contract

Consolidated University